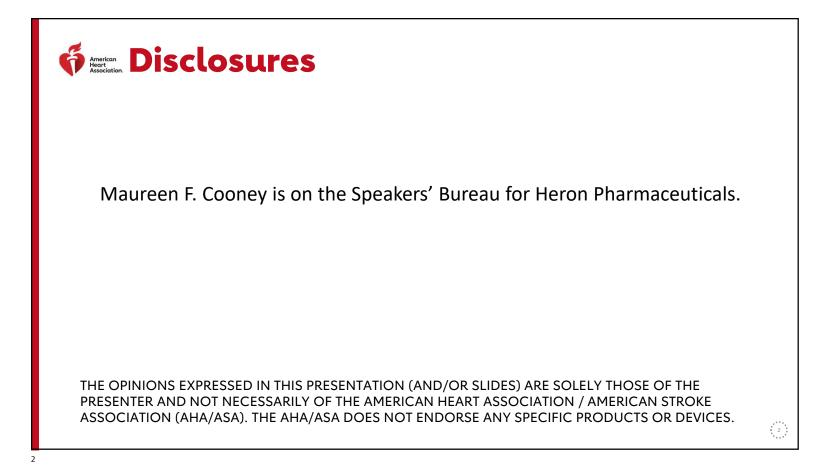
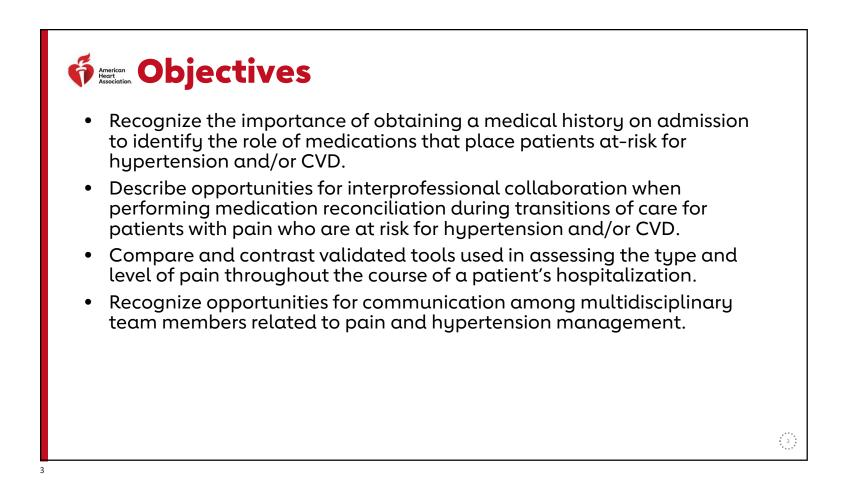


Maureen F. Cooney, DNP, FNP-BC, PMGT-BC, AP-PMN, ACHPN Pain Management Nurse Practitioner







Meet Mrs. Pine

76 y.o. woman brought to the ED by son for severe thoracic region spinal pain that started with a cough 6 hours earlier.



Merican Association. Roles

The Nurse, Advanced Practice Nurse, And Physician Assistants

• Patient assessment

History

Physical exam

- Medication reconciliation
- Problem/risk identification
- Ordering/interpretation of diagnostic workup

- Development/Implementation of treatment Plan
- Ongoing patient assessments
- Assessment of response to treatment plan

- Patient advocacy
- Patient/family education



Sources: Patient, Family, EMR, PCP, Pharmacy, PDMP

CC: Severe thoracic region pain, increases with any movement.

HPI: noted sudden thoracic back pain with cough this morning. Pain increases with deep breath; limits movement

PMH: HTN, CAD, DM Type 2, NSTEMI 2021, GERD, Osteoarthritis, Chronic Low Back Pain

PSH: s/p PCI with placement of 2 stents 2/2021, R THA 2020

Family hx: father \downarrow MI 70yo; mother \downarrow lung CA age 78; no sibs; 2 adult children A/W

Soc: widowed X 12 years; lives in $1^{\mbox{st}}$ floor condo; two supportive adult children live locally

Smoked 1ppd cigarettes for 32 years, quit 20 years ago; Alcohol, 4 oz wine twice weekly

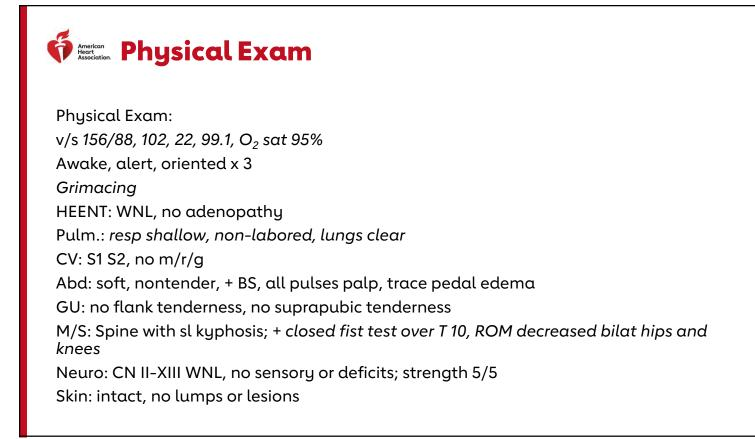
Medications: Amlodipine 10mg po daily, Glyburide 5mg po daily

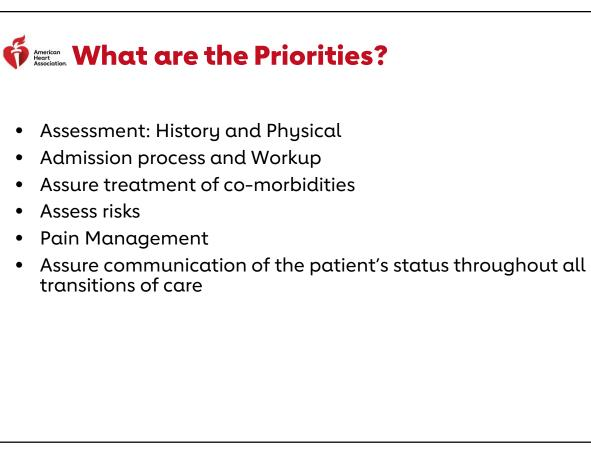
Lisinopril 10mg po daily , Pantoprazole 20mg po daily

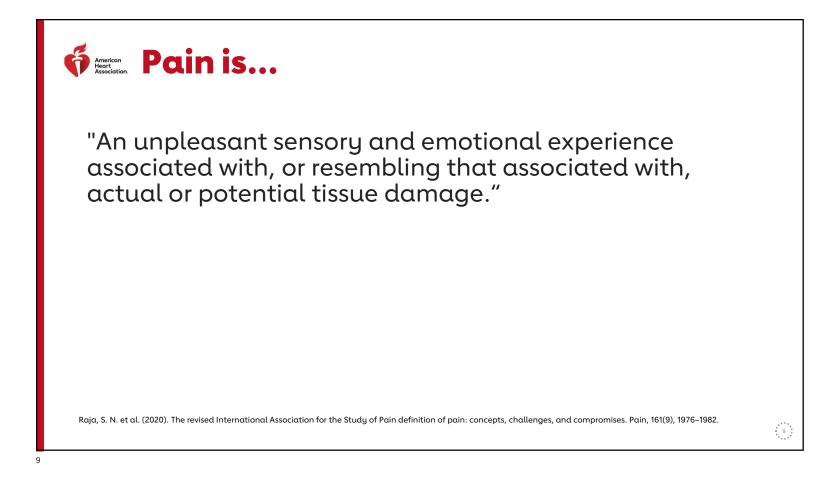
Hydrochlorothiazide 12.5mg po daily, Tramadol 50mg po q8h prn

Allergies: NKDA

6







American American Consequences of Unrelieved Pain

Pulmonary complications

- Atelectasis
- Shunting
- Hypoxemia
- Infection

Cardiovascular complications

- Increased Heart rate (HR), peripheral vascular resistance (PVR), workload, B/P
- Increased myocardial oxygen consumption
- Hypercoagulation
- DVT
- GI
 - Decreased absorption
 - Decreased motility
- Catabolic metabolic activity
 - Hyperglycemia
 - Muscle wasting
 - Poor wound healing

- Genitourinary (GU)
 - Decreased renal perfusion
 - Urinary retention
 - Fluid overload
 - F/E imbalances

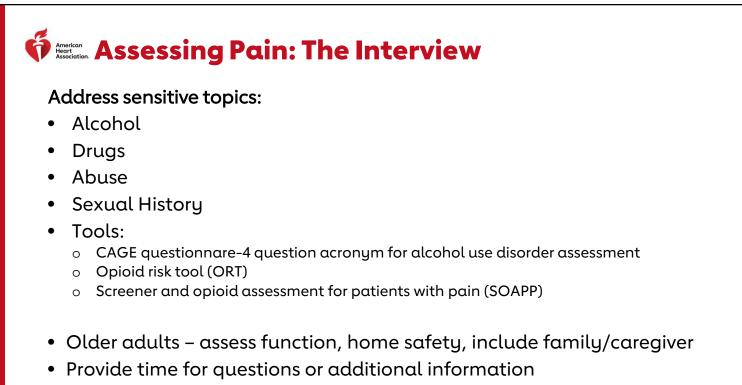
Musculoskeletal (M/S)

- Decreased mobility
- Spasm
- Fatigue
- Wasting
- Neuro
 - Reduced cognitive function
 - Memory
 - Concentration
 - Confusion
- Immune compromise

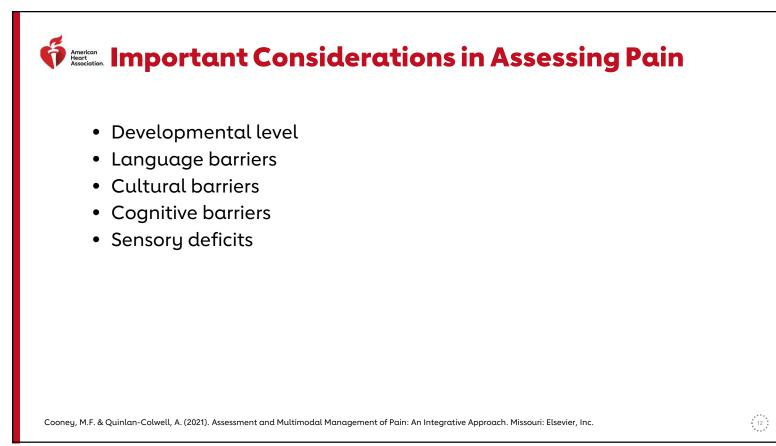
• Psychological:

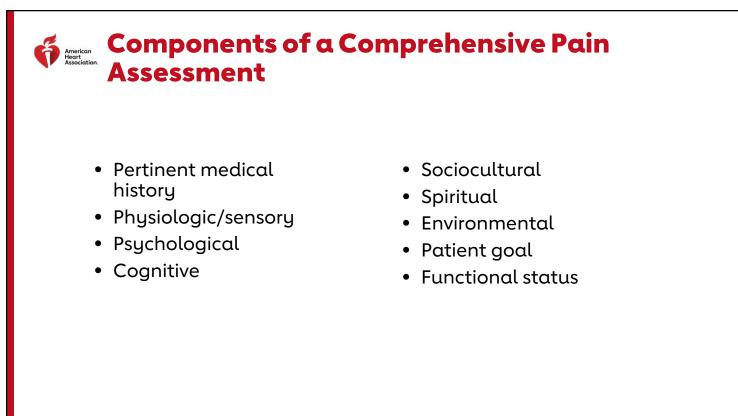
- Anxiety
- Depression
- Suicidal thoughts
- Hopelessness
- Quality of life:
 - Poor sleep quality
 - Impact on relationships
 - Impact on function: work, social activities, exercise
- Future pain:
 - Untreated acute pain may alter Peripheral nervous system (PNS) and Central nervous system (CNS) leading to chronic (persistent) pain.

Cooney, M.F. & Quinlan-Colwell, A. (2021). Assessment and Multimodal Management of Pain: An Integrative Approach. Missouri: Elsevier, Inc.



• Be aware of HIPAA rules and updates





Cooney, M.F. & Quinlan-Colwell, A. (2021). Assessment and Multimodal Management of Pain: An Integrative Approach. Missouri: Elsevier, Inc.

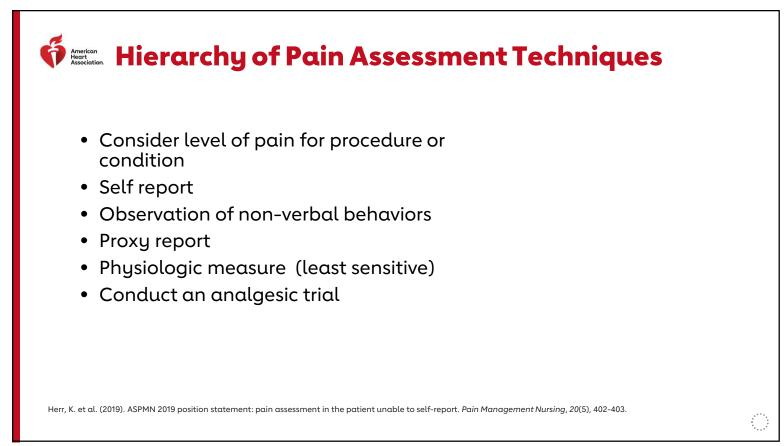
American Association. **Pertinent History**

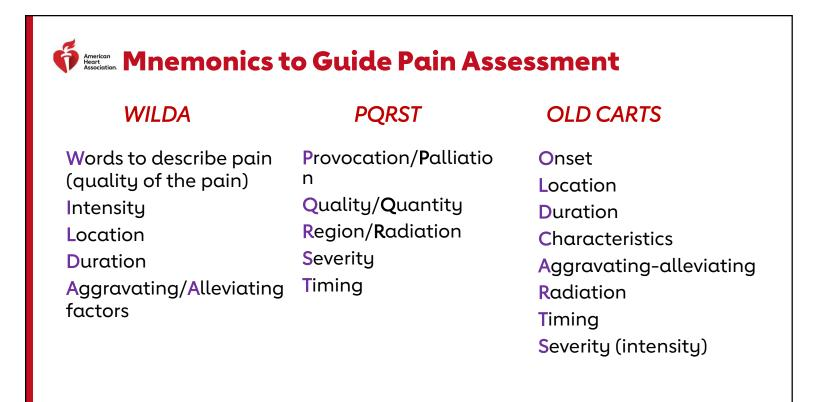
History is important in identifying risks

- •Past experiences of pain
- •Traumatic injuries and surgeries
- •Disease processes and chronic conditions.
- •Aging changes
- Medication-related Risks

- Mental health conditions:
 - Anxiety, Depression
 - Current or past substance use
- Analgesic history (medication, intervention, non-pharm)
 - What was effective?
 - What was not effective?

Cooney, M.F. & Quinlan-Colwell, A. (2021). Assessment and Multimodal Management of Pain: An Integrative Approach. Missouri: Elsevier, Inc.





Cooney, M.F. & Quinlan-Colwell, A. (2021). Assessment and Multimodal Management of Pain: An Integrative Approach. Missouri: Elsevier, Inc. Pearce, P. F., Ferguson, L. A. et al. (2016). The essential SOAP note in an EHR age. The Nurse Practitioner, 41(2), 29-36.

Weither Descriptors: Help in Identifying Type of Pain

- Nociceptive Pain: pain caused by an injury, physical pressure, or inflammation of some part of the body. Descriptors: throbbing, aching, sharp, dull, cramping
- Neuropathic Pain: A group of diseases resulting from damaged or malfunctioning of nerves that causes weakness, numbness and pain in hands and feet. Descriptors: burning, electrical, tingling
- **Mixed Type Pain:** Mixed pain is a complex overlap of the different known pain types (nociceptive, neuropathic, and nociplastic) in any combination, acting simultaneously and/or concurrently to cause pain in the same body area. Either mechanism may be more clinically predominant at any point of time. Descriptors: combination of nociceptive and neuropathic descriptors

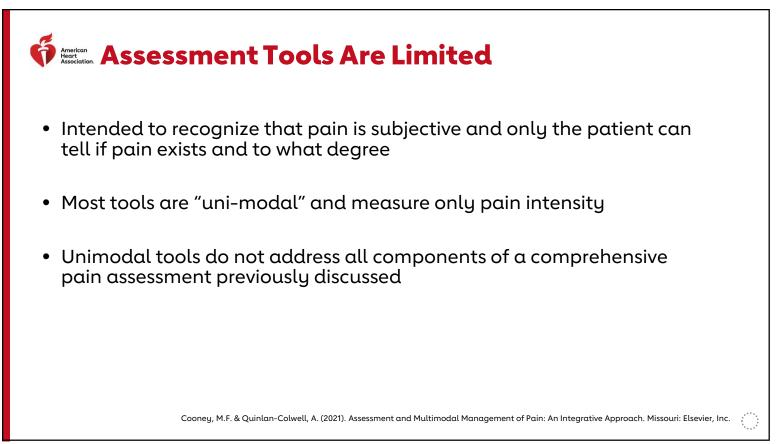
Mulvey, M. R. et al. (2014). The role of screening tools in diagnosing neuropathic pain. Pain management, 4(3), 233-243. Freynhagen, R. et al. (2020). When to consider "mixed pain"? The right questions can make a difference!. *Current Medical Research and Opinion*, 36(12), 2037-2046.



Using Tools to Assess Pain

CAN PATIENT PROVIDE A SELF-REPORT?



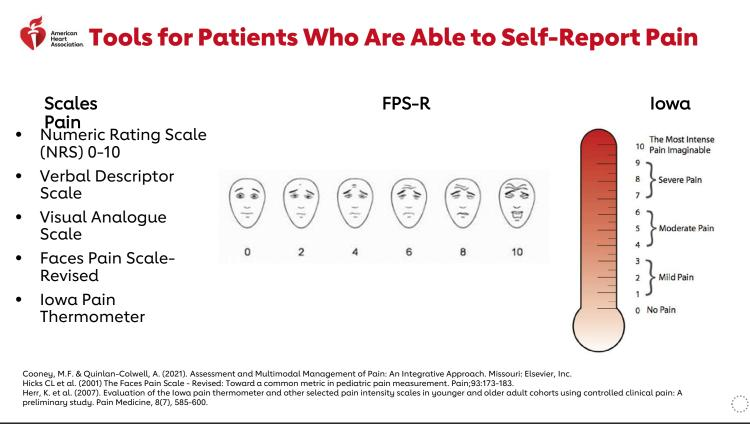


American Heart Heart Assessment requires more than an intensity number

Dosing to a number is a dangerous practice

- Pain intensity ratings are subjective and cannot be measured objectively.
- No research to show a specific pain intensity rating requires a specific medication or medication dose.
- Many factors, other than intensity, influence opioid risks as well as non-analgesic risks.
 - Age
 - Pain quality
 - Sedation level
 - Respiratory status
 - Functional status
 - Opioid tolerance
 - Drug-drug interactions
 - Prior responses to treatment
 - Comorbidities: cardiovascular, renal, and hepatic

Quinlan-Colwell, A., Rae, D., & Drew, D. (2022). Prescribing and Administering Opioid Doses Based Solely on Pain Intensity: Update of A Position Statement by the American Society for Pain Management Nursing. Pain Management Nursing, 23(1), 68-75.

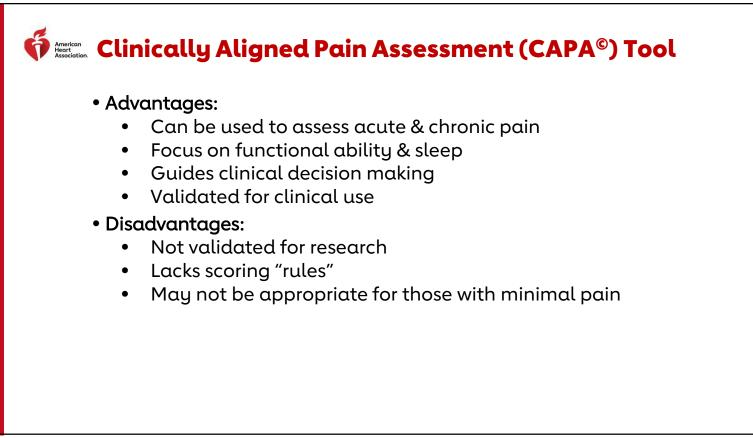




Cooney, M.F. & Quinlan-Colwell, A. (2021). Assessment and Multimodal Management of Pain: An Integrative Approach. Missouri: Elsevier, Inc.

Freitan Clinically Aligned Pain Assessment (CAPA©) Tool

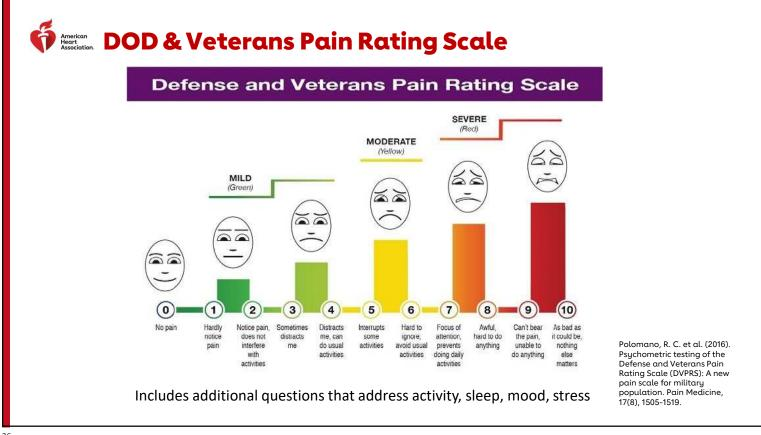
Question	Response	
1. Comfort	 Intolerable Tolerable with discomfort Comfortably manageable Negligible pain 	Topham, D., & Drew, D. (2017 Quality improvement project Replacing the numeric rating scale with a clinically alignee pain assessment (CAPA®) tool. Pain Management Nursing, 18 (6), 363-371.
2. Change in pain	Getting worseAbout the sameGetting better	
3. Pain control	Inadequate pain controlEffective, just about rightWould like to reduce medication	
4. Functioning	 Can't do anything because of pain Pain keeps me from doing most of what I need to do Can do most things but pain gets in the way of some Can do everything I need to do 	
5. Sleep	Awake with pain most of the nightAwake with occasional painNormal sleep	

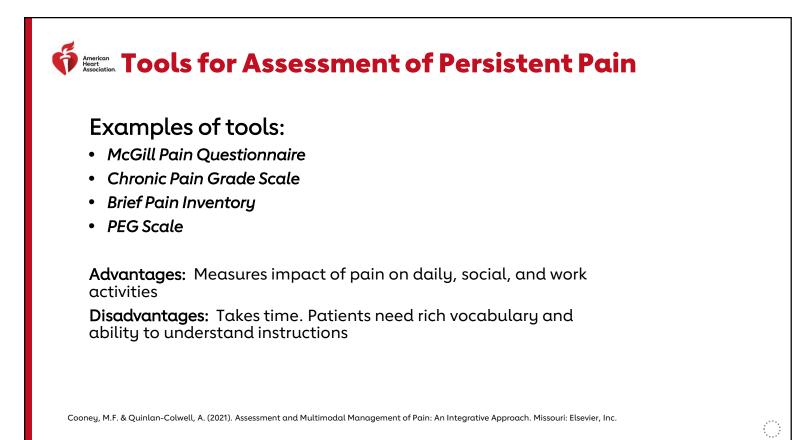


Functional Pain Scale

- 0 = No Pain
- 1 = Tolerable (and doesn't prevent any activities)
- 2 = Tolerable (but does prevent some activities)
- 3 = Intolerable (but can use telephone, watch TV, or read)
- 4 = Intolerable (but can't use telephone, watch TV or read)
- 5 = Intolerable (and unable to verbally communicate because of pain)

Gloth III, F. M. et al. (2001). The Functional Pain Scale: reliability, validity, and responsiveness in an elderly population. Journal of the American Medical Directors Association, 2(3), 110-114.





PEG SCALE "Pain average," "interference with Enjoyment of life," and "interference with General activity." Validated for use in ambulatory settings 1. What number best describes your pain on average in the past week: 1 2 3 4 5 6 7 8 9 10 0 No pain Pain as bad as you can imagine 2. What number best describes how, during the past week, pain has interfered with your enjoyment of life? 8 9 10 0 1 2 3 4 5 6 7 Does not Completely interfere interferes 3. What number best describes how, during the past week, pain has interfered with your general activity? 0 1 2 3 4 5 6 7 8 9 10 Does not Completely interfere interferes Krebs EE et al. (2009) Development and initial validation of the PEG, a 3-item scale assessing pain intensity and interference. Journal of General Internal Medicine;24:733-738.

Observational tools: for those who cannot self-report

Observational scales do not measure intensity, only suggest the likelihood that pain is present



29

G American Heserication **Observational Tools**

Elderly with Dementia

- Checklist of Nonverbal Pain Indicators (CNPI)
- Pain in Advanced Dementia Scale (PAINAD)
- Pain Assessment Checklist for Seniors with Limited Ability to Communicate (PACSLAC)

Critically Ill, Non-verbal

BPS: Behavioral Pain Scale

• Evaluates 3 behavioral domains: facial expression, movements of upper limbs, compliance with ventilation

CPOT: Critical-Care Pain Observation Tool

• Evaluates 4 behavioral domains: facial expressions, movements, muscle tension, ventilator compliance. (0-8)

Cooney, M.F. & Quinlan-Colwell, A. (2021). Assessment and Multimodal Management of Pain: An Integrative Approach. Missouri: Elsevier, Inc. Herr, K. et al. (2007). Evaluation of the Iowa pain thermometer and other selected pain intensity scales in younger and older adult cohorts using controlled clinical pain: A preliminary study. Pain Medicine, 8(7), 585-600.

Joint Commission Screening vs. assessing pain A 'screening' is a process for evaluating the possible presence of a problem. An 'assessment' gathers more detailed information through collection of data, observation, and physical examination. Pain assessment tools are generally evidence-based and often include, at a minimum, an evaluation of pain intensity, location, quality, and associated symptoms. An accurate pain screening and assessment is the foundation on which an individualized, effective pain management plan is developed.

The Joint Commission (2021). Standards FAQs. Pain assessment and management-understanding the requirements. Retrieved April 1, 2022 from Pain Assessment and Management – Understanding the Requirements | Hospital and Hospital Clinics | Leadership LD | The Joint Commission

Who will screen for pain?

The multidisciplinary team

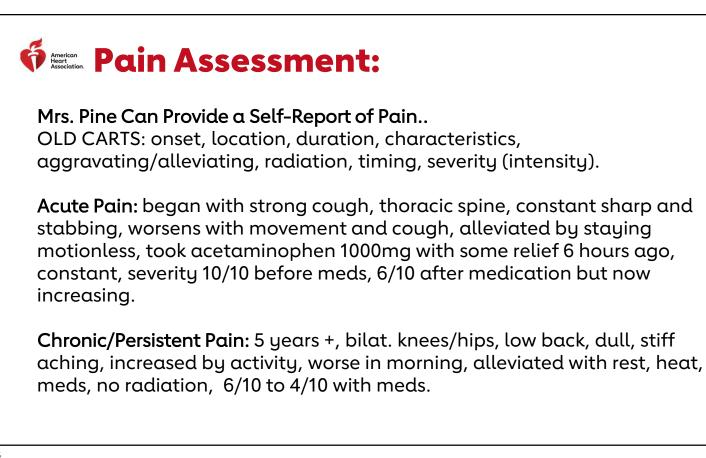
Pharmacists Physicians Patient Care Assistants Emergency Room physicians **Radiology Techs** Hospitalists **Physical Therapists** Cardiologists Neurosurgeons Dietitians Pain Specialists **Dietary Assistants** Interventional Radiologists Laboratory techs **APNs/PAs** Respiratory therapists **Registered Nurses** Couriers LPNs/LVNs

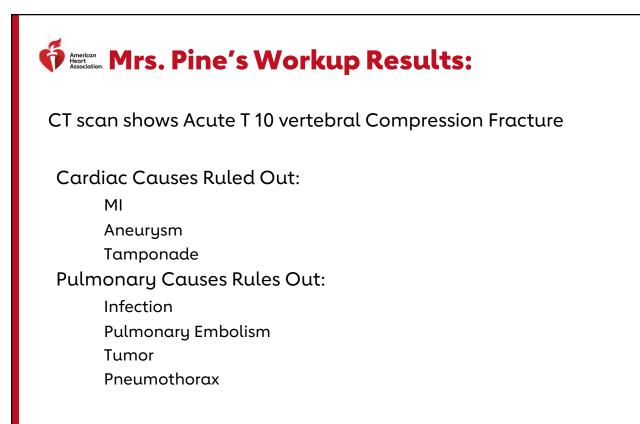
Frequency of Pain Assessment

- Admission
- Every shift?
- When screening or patient report indicates presence of pain
- Following an analgesic intervention: timing depends on the intervention
- Before, during, and following pain producing procedures (Dressing changes, Dx procedures)
- With increased activity (Mobility Changes)

Cooney, M.F. & Quinlan-Colwell, A. (2021). Assessment and Multimodal Management of Pain: An Integrative Approach. Missouri: Elsevier, Inc.







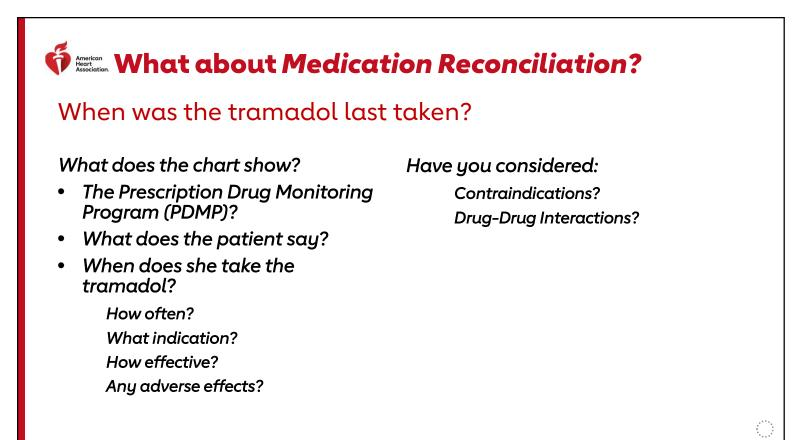
For American Let's focus on the Pain

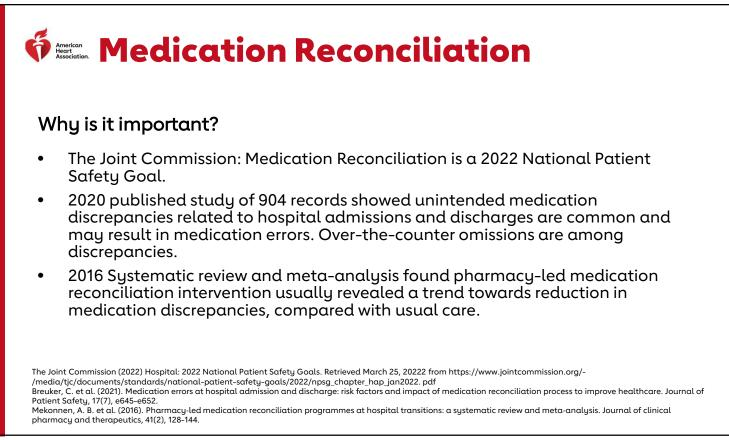
Patient Medical History:

- Medical Conditions: HTN, CAD, NSTEMI, DM II, OA, Chronic low back pain, GERD
- Allergies: NKDA
- Social History: Smoking hx, alcohol
- Review of Systems: chronic bilat. knee pain

Medications: Amlodipine 10mg po daily, Glyburide 5mg po daily Lisinopril 10mg po daily, Pantoprazole 20mg po daily Hydrochlorothiazide 12.5mg po daily, Tramadol 50mg po q8h prn

What more do we need to know?





Medication Reconciliation

Significance

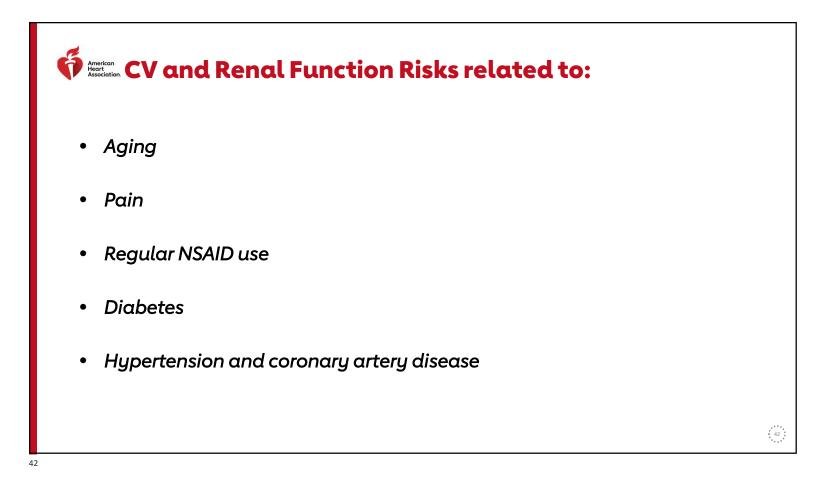
- As of 2020, the FDA reports there were over 300,000 over-the-counter drug products.
- Older adults: the biggest consumers of prescription and over-the counter medications and dietary supplements.
- Study of 88 older adults living in senior citizen community, high percentage of self-reported OTC self-medication, inappropriate use, and experiences of adverse effects.
- In a 2008 study, 68% of older adults using prescription drugs were also using OTC medications and/or dietary supplements.
- Of 46 major drug interactions found, over 1/2 were due to OTC drugs.

Food & Drug Administration (2020). Drug applications for over-the-counter drugs. Retrieved March 27, 2022 from Drug Applications for Over-the-Counter (OTC) Drugs | FDA Paliwal, Y. et al. (2021). Over-the-counter medication use in residents of senior living communities: A survey study. Journal of the American Pharmacists Association, 61(6), 736-744. Qato, D. M. et al. (2008). Use of prescription and over-the-counter medications and dietary supplements among older adults in the United States. Jama, 300(24), 2867-2878.

41

Mrs. Pine's OTC meds

- Ibuprofen 400mg po taken at least three times/day
 - 600mg taken early today
- Loratadine 10mg taken daily
 - Last taken early today
- Senna 2 tabs taken every night

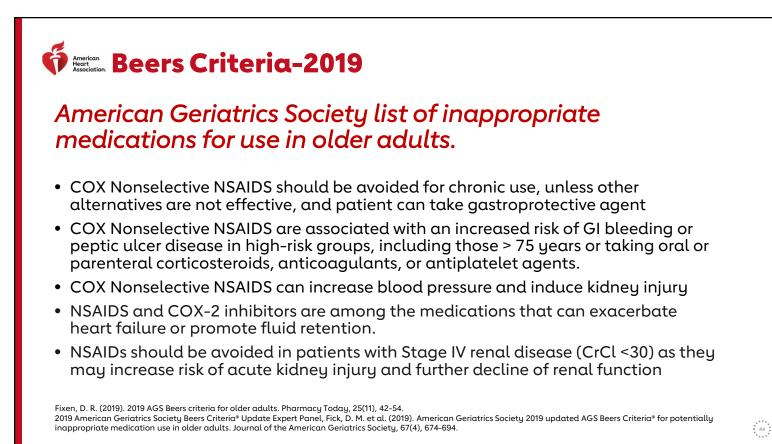


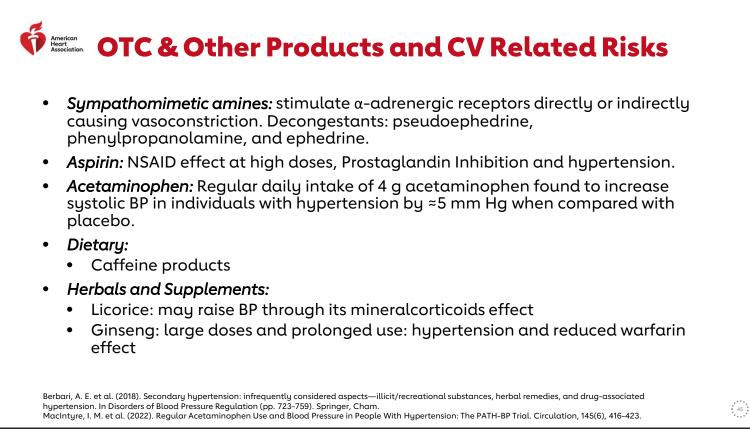
American OTC medication risks and Cardiovascular Risks

Regular Use of NSAIDs

- NSAID related Prostaglandin inhibition may increase blood pressure and blunt the effects of anti-hypertensive drugs: ACE inhibitors, angiotensin II receptor 1 blockers and thiazide diuretics.
- Those with altered hepatic or renal function are at increased risk for adverse effects.
- NSAID-induced Acute Kidney Injury (AKI) may result from absolute volume depletion and dehydration, reduced effective arterial volume or severe hypercalcemia.
- Elderly patients are at greatest risks of NSAID complications

Cabassi, A. et al. (2020). Non-steroidal anti-inflammatory drug effects on renal and cardiovascular function: from physiology to clinical practice. European journal of preventive cardiology, 27(8), 850-867

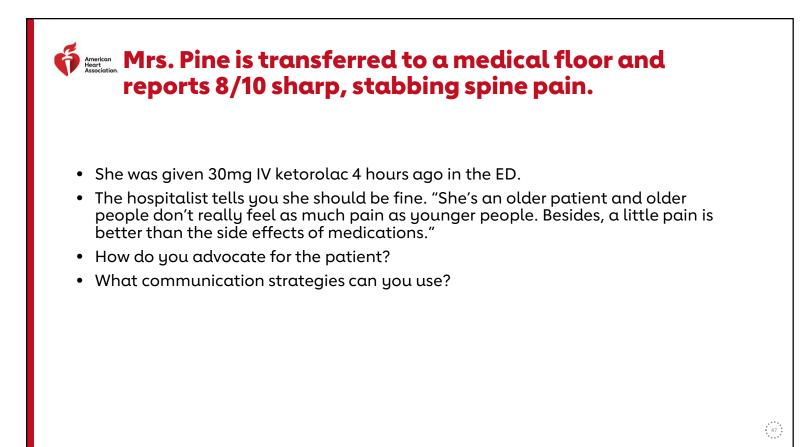


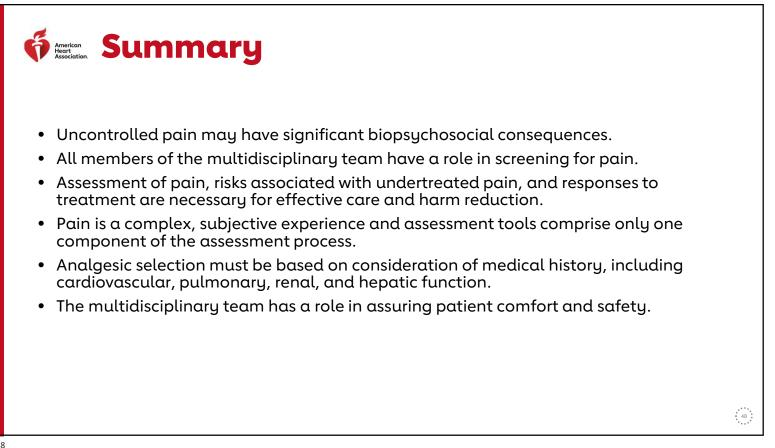


46

Mrs. Pine...Concerns? Effect of pain on medical conditions: HTN, CAD, NSTEMI? Complex relationship between pain and HTN: Acute pain: stress hormones, [†]SNS activity/Endocrine HTN, tachycardia, fluid retention. Concerns: increased cardiac workload, increased oxygen demand, ischemia Hypertension in acute pain may have a hypoalgesic effect d/t negative feedback loop Chronic pain: regulatory dysfunction in pain pathways, often positive correlation between pain and blood pressure.

. Sacco, M., Meschi, M., Regolisti, G., Detrenis, S., Bianchi, L., Bertorelli, M., ... & Caiazza, A. (2013). The relationship between blood pressure and pain. The journal of clinical hypertension, 15(8), 600-605.







Remember, Nurses and Physician Assistants Make a Difference in Inpatient Pain Management!

Thank You.